





Agenda for First Quarter FY2014 Results Briefing

1 First Quarter Highlights

2 Financial Performance

3 Business Update

4 Questions & Answers



First Quarter FY2014 Highlights

Net profit of \$92 million, up 24% from a year earlier



- Strong performance with growth across all businesses
- Increased Securities revenue from higher average clearing fee
 - Total turnover of \$85B and SDAV of \$1.33B, both unchanged
- Derivatives continued growth from record FY2013
 - Total equity and commodities derivatives volume up 36% to 26.2M contracts
 - Average month-end open interest up 80% to 3.5 million contracts
- Total funds raised of \$43.4B
 - 11 new listings raising \$2.0B and secondary funds raised of \$2.6B
 - 98 bond listings raising \$38.8B

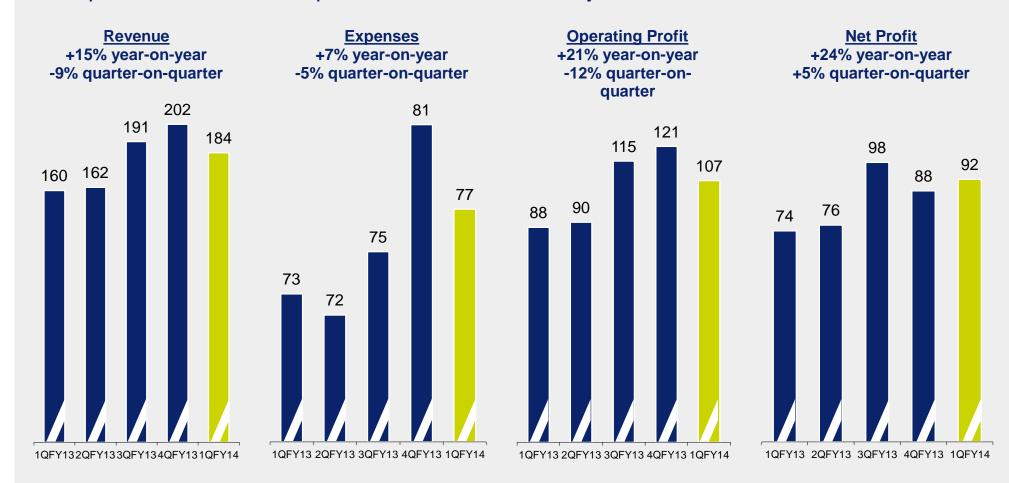






Financial Performance: Quarterly Trend

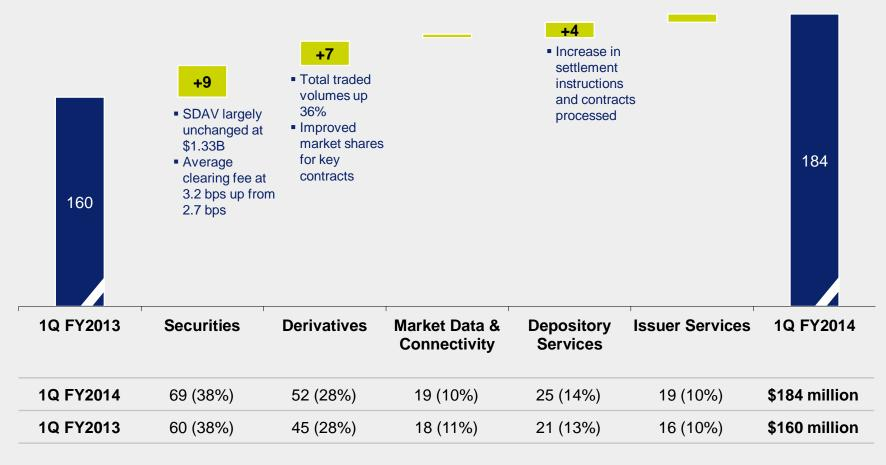
Net profit of \$92 million, up 24% from \$74 million a year earlier





Financial Performance: Revenue, Year-on-Year

Revenue of \$184 million, up 15% from \$160 million in 1Q FY2013





Financial Performance: Revenue, Quarter-on-Quarter

Revenue of \$184 million, down 9% from \$202 million in 4Q FY2013

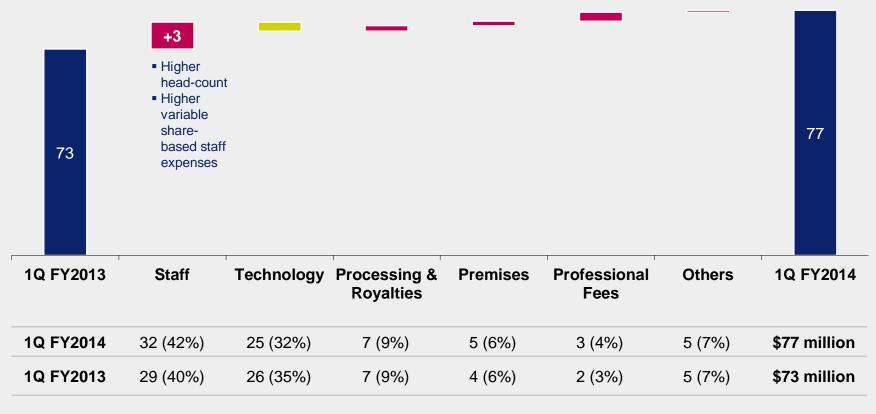


Note: All figures in \$ millions unless otherwise stated and may be subject to rounding



Financial Performance: Expenses, Year-on-Year

Expenses of \$77 million, up 7% from \$73 million in 1Q FY2013

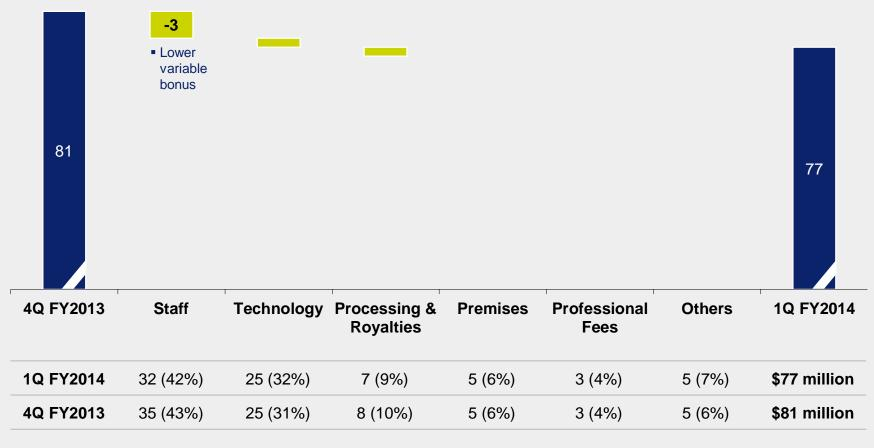


Note: All figures in \$ millions unless otherwise stated and may be subject to rounding



Financial Performance: Expenses, Quarter-on-Quarter

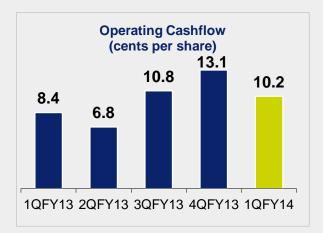
Expenses of \$77 million, down 5% from \$81 million in 4Q FY2013

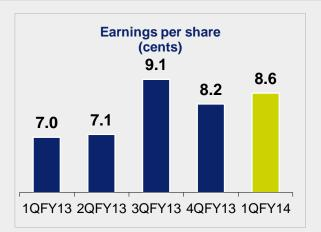


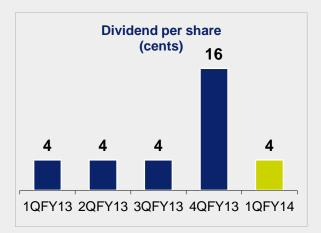


Financial Performance: Key Indicators

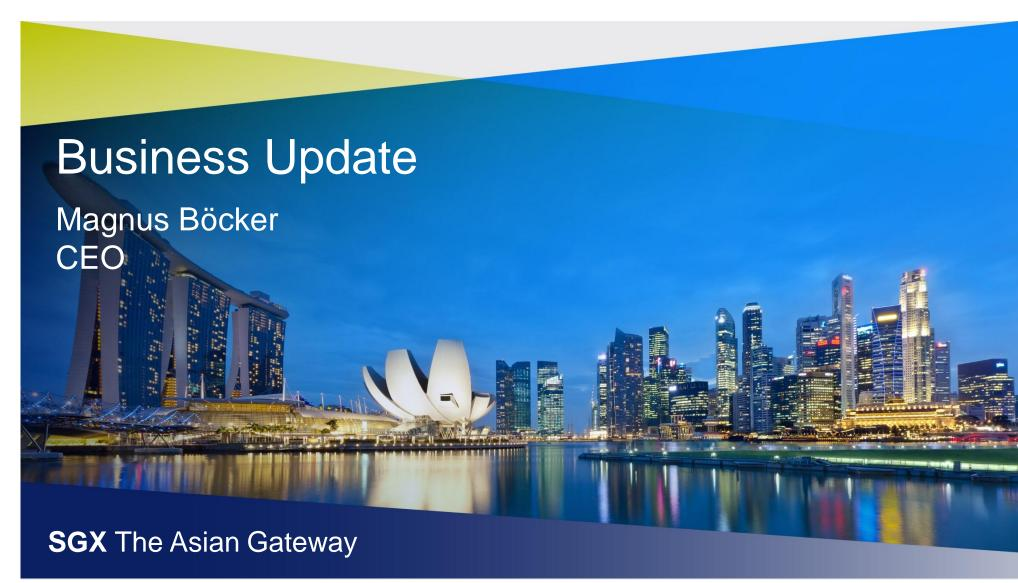
	1Q FY2013	2Q FY2013	3Q FY2013	4Q FY2013	1Q FY2014
Revenue (\$ million)	160	162	191	202	184
Operating Profit (\$ million)	88	90	115	121	107
Operating Profit Margin	55%	56%	61%	60%	58%
Return on Equity	35%	39%	40%	39%	48%
Earnings per share (cents)	7.0	7.1	9.1	8.2	8.6
Dividend per share (cents)	4	4	4	16	4













Strong performance with growth across all businesses

- Securities revenue up on increased average clearing fees
- Continued growth for Derivatives
- Primary funds raised second highest globally after the US

Securities	 Revenue up 15% to \$69 million on higher average clearing fees Signed MOU with Bank of China to explore joint development of RMB products
Derivatives	 Revenue up 16% to \$52 million on increased volumes across all key contracts Month-end average open interest up 80% from same quarter a year earlier
Market Data and Connectivity	 Revenue up 5% to \$19 million with more customers on premium services All customers migrated to low-latency SMDF
Depository Services	 Revenue up 21% to \$25 million on increased transfer settlement instructions Collaboration with Clearstream to launch new collateral management services
Issuer Services	 Revenue up 15% to \$19 million with increased secondary issues 11 new listings raising \$2 billion and 98 new bond listings raising \$39 billion
Regulatory and Risk Management	 Introduced new listing rules to promote greater transparency Application for recognition under new international regulations



Strong performance with growth across all businesses

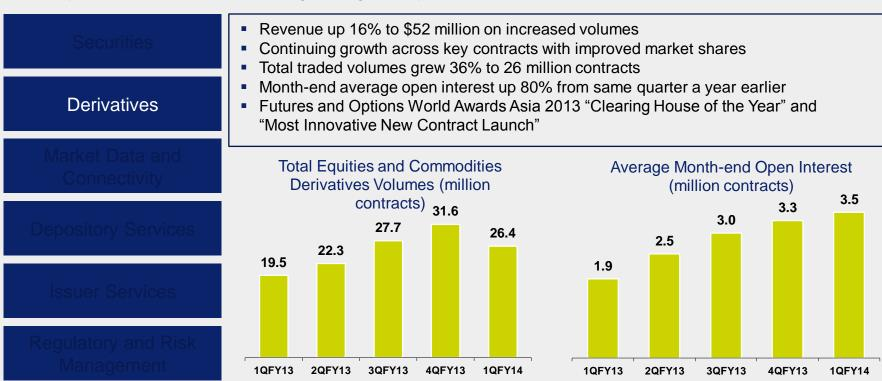
- Securities revenue up on increased average clearing fees
- Continued growth for Derivatives
- Primary funds raised second highest globally after the US





Strong performance with growth across all businesses

- Securities revenue up on increased average clearing fees
- Continued growth for Derivatives
- Primary funds raised second highest globally after the US





Strong performance with growth across all businesses

- Securities revenue up on increased average clearing fees
- Continued growth for Derivatives
- Primary funds raised second highest globally after the US

Securities	 Revenue up 15% to \$69 million on higher average clearing fees Signed MOU with Bank of China to explore joint development of RMB products
Derivatives	 Revenue up 16% to \$52 million on increased volumes across all key contracts Month-end average open interest up 80% from same quarter a year earlier
Market Data and Connectivity	 Revenue up 5% to \$19 million with more customers on premium services All customers migrated to low-latency SMDF
Depository Services	 Revenue up 21% to \$25 million on increased transfer settlement instructions Collaboration with Clearstream to launch new collateral management services
Issuer Services	 Revenue up 15% to \$19 million with increased secondary issues 11 new listings raising \$2 billion and 98 new bond listings raising \$39 billion
Regulatory and Risk Management	 Introduced new listing rules to promote greater transparency Application for recognition under new international regulations



Strong performance with growth across all businesses

- Securities revenue up on increased average clearing fees
- Continued growth for Derivatives
- Primary funds raised second highest globally after the US

Derivatives

Market Data and Connectivity

Depository Services

Issuer Services

Regulatory and Risk

Management

- New listing rules to promote greater transparency
 - All listed companies and trusts to hold general meetings in Singapore, conduct polls where rights are proportionate to shareholdings with outcomes promptly disclosed
- Application to obtain recognition under new international regulations
 - As third party central counterparty under European Securities and Markets Authority
- In October, declared three stocks as "designated" to uphold a fair and orderly market



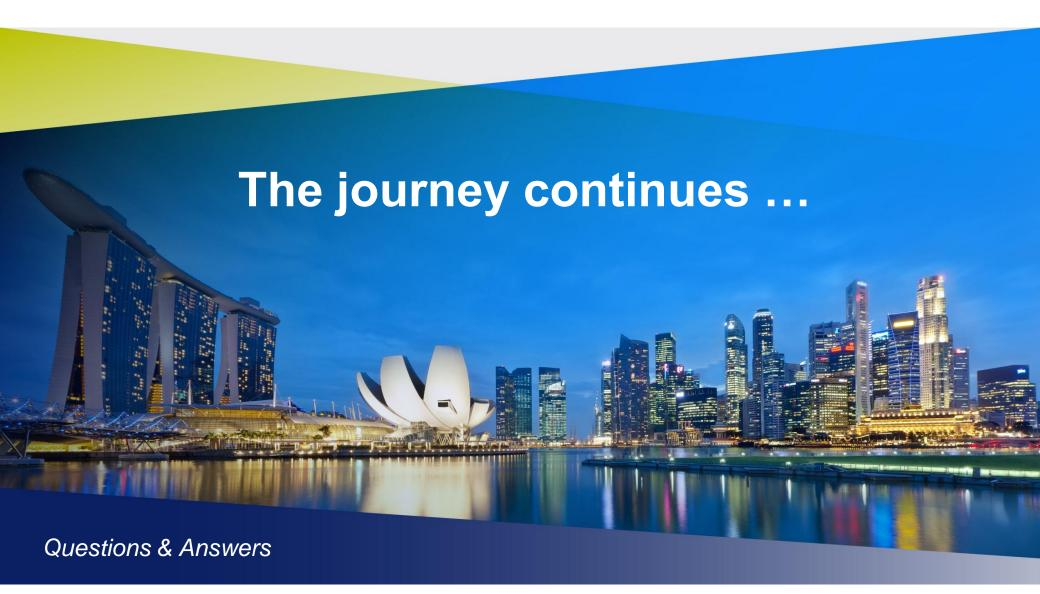
Outlook

Staying the course amid global economic uncertainties

- Continuing investments into building core capabilities and platform development
 - Growing the core team
 - Strengthening regulatory and risk management capabilities
- Launching new products and services
 - Foreign exchange futures
 - New ASEAN equity index derivatives
- Expanding international distribution
 - Automated trading services license in Hong Kong







Thank You

Singapore Exchange • London • Tokyo • Beijing

2 Shenton Way, #19-00 SGX Centre 1, Singapore 068804 Main: (65) 6236 8888 Fax: (65) 6535 6994

This presentation is being made available to certain authorized recipients for their general information only.

While SGX and its affiliates have taken reasonable care to ensure the accuracy and completeness of the information provided in this presentation, they will not be liable for any loss or damage of any kind (whether direct, indirect or consequential losses or other economic loss of any kind) suffered due to any omission, error, inaccuracy, incompleteness, or otherwise, any reliance on such information. Neither SGX nor any of its affiliates shall be liable for the content of information provided by or quoted from third parties. Examples provided are for illustrative purposes only. The information in this presentation is subject to change without notice.

Any recirculation, transmission or distribution of this presentation or any part thereof by any third party requires the prior written permission of SGX. SGX and its affiliates disclaim all responsibility and liability arising in connection with any unauthorised recirculation, transmission or distribution of this presentation or any part thereof.

© SGX Ltd, November 2010

www.sgx.com