

28th Annual CITIC CLSA Investors' Forum 2021

September 2021

Singapore Exchange



Contents

| 1 | Who we are Our background Organizational structure Strategic priorities, trends and strengths Revenue streams and investments for growth Key financials | 2 |
|---|--|----|
| 2 | Fixed Income, Currencies & Commodities | 11 |
| 3 | Equities (Derivatives and Cash) | 20 |
| 4 | Data, Connectivity and Indices | |
| 5 | Other Information | 30 |
| 6 | Appendix | 40 |



Who we are



International multi-asset exchange group

Headquartered in AAA-rated Singapore, we are an international multi-asset exchange focused on expanding the strengths of our platform and services for our clients

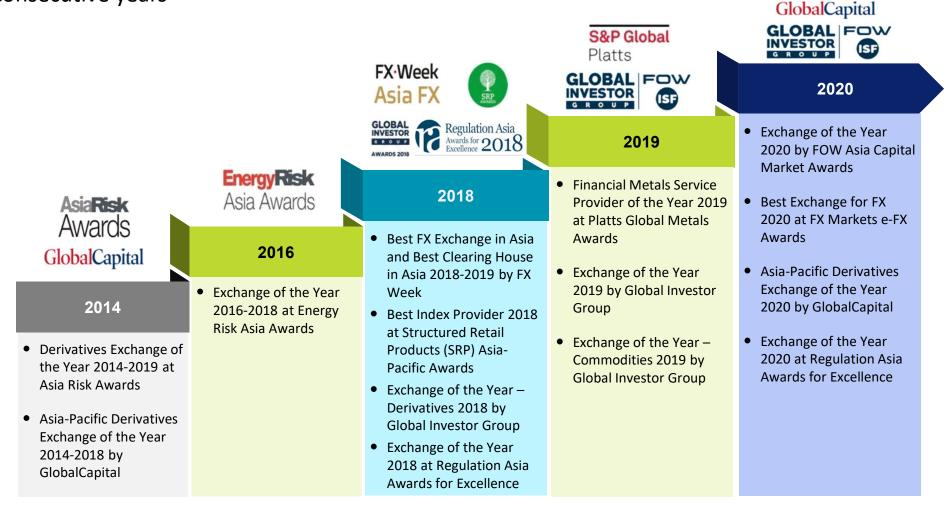
- Asia's most international, multi-asset exchange Operating equity, fixed income, currency and commodity markets
- Diversified exchange group with a global distribution network present in 15 major cities¹ globally
- High Operating and EBITDA margins of 50% and 59% respectively in FY2021
- EPS of 41.6 cents and Operating cash flow of 51.7 cents per share
- Total dividend of 32.0 cents per share²
- Systemically Important Financial Infrastructure (SIFI)



Rated Aa2, highest credit rating assigned to any exchange group in the world by Moody's³
Re-affirms the strong credit fundamentals of SGX and clearing houses, and reinforces our risk management value-proposition to customers

Our Customers and Partners Recognise the Value that We Bring

SGX has established a strong brand recognition through winning multiple awards for consecutive years





Four business and client units

Four business and client units covering the entire exchange value chain from listing, trading, clearing, post-trade, depository and data services

Fixed Income, Currencies and Commodities (FICC)

- Fixed Income Listing & Trading
- Trading & Clearing of Pan-Asian currency and commodity derivatives



Equities

- Equity Listings
- Trading & Clearing of Pan-Asian equity index derivatives, cash equities, ETFs, Structured Warrants, REITs, DLCs, etc.
- Delivery, Settlement and Custody of securities



Data, Connectivity and Indices (DCI)

- FICC and Equities market data
- API and Co-location connectivity
- Development and bespoke calculation of indices



Global Sales and Origination (GSO)

Nine international offices and specialist sales teams





SGX's strategy captures opportunities from macro trends



Advance our multi-asset exchange



Widen our partnerships and networks



Grow our international presence



Low interest rate environment



Inflation concerns



Sustainability and climate change



Electronification of OTC markets



Growth of passive investing

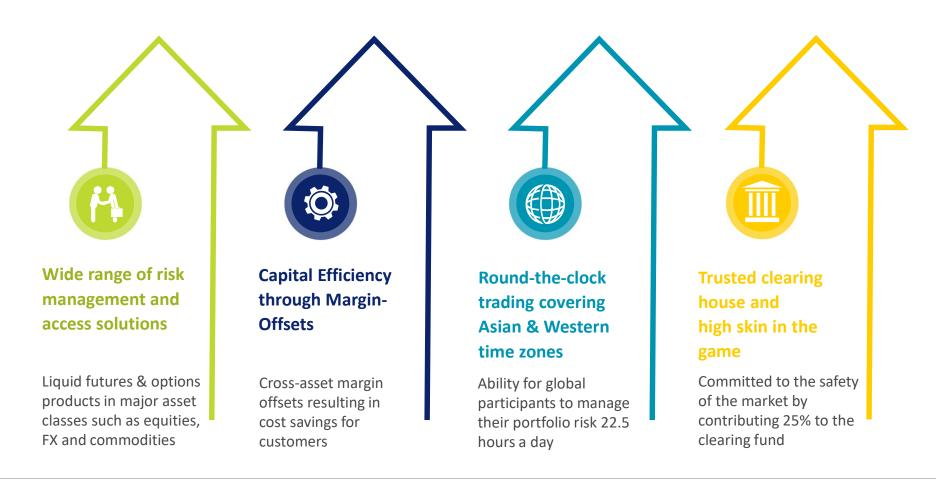


Asia leads in global growth



Our strengths as a multi-asset marketplace

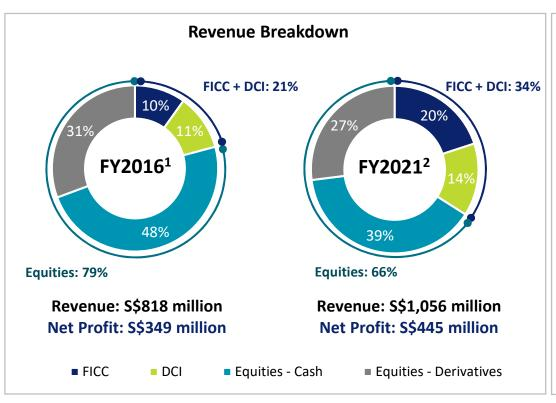
- Drive network and portfolio effects
- Strong support from our ecosystem of participants





SGX occupies an investment 'sweet spot'

- Diversified Revenue Streams
- FICC and DCI accounted for 34% of total revenue for FY2021, up from 21% for FY2016
- Combination of strong <u>core</u> businesses, exciting <u>growth</u> engines and <u>emerging</u> opportunities







Note: Figures may be subject to rounding

¹ Internal determination

² Revenue breakdown derived from calculations from Operating Revenue in FY2021 Audited SGX Group financial statements

Focused on advancing our multi-asset position, expanding our partnerships, and developing our international brand

Advance our Leadership as a

Multi-Asset Exchange

- Further grow and diversify products and services
 - FX: BidFX and MaxxTrader (1), OTC
 FX Electronic Communication
 Network (ECN)
 - Fixed Income: Trumid XT ⁽¹⁾, Marketnode
 - > Index: Scientific Beta



Expand our Network as the

Best-in-class Partner

- Grow our business partnerships and alliances with regional and global exchanges as a strategy to achieve growth
- Collaborate with market infrastructures and market operators to grow cross-border flows



Enlarge our Impact as an

International Brand

- Increase our international presence by growing the number of equity and debt listings
- Increase international trading and clearing activity

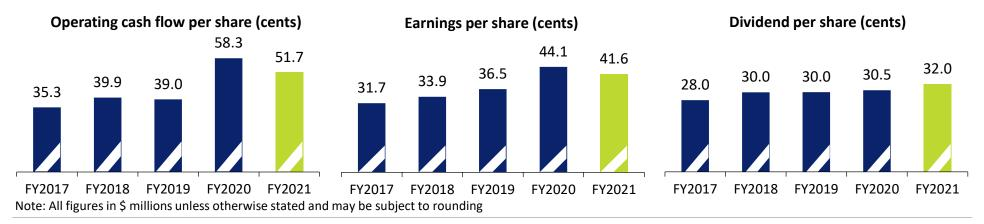




Robust financials

- Track record of delivering growth and shareholder returns
- Capacity to further invest and grow given our strong balance sheet, healthy leverage ratios, and strong cash flows

| | FY2017 | FY2018 | FY2019 | FY2020 | FY2021 |
|--|--------|--------|--------|------------------|------------------|
| Revenue (\$ million) | 801 | 845 | 910 | 1,053 | 1,056 |
| EBITDA (\$ million) | 460 | 486 | 524 | 656 ¹ | 625 ¹ |
| EBITDA margin | 57% | 58% | 58% | 62% | 59% |
| Operating profit (\$ million) | 402 | 425 | 461 | 566 | 531 |
| Operating profit margin | 50% | 50% | 51% | 54% | 50% |
| Net profit (\$ million) attributable to SGX | 340 | 363 | 391 | 472 | 445 |
| Gross Debt to EBITDA (x) ² | - | - | - | 0.6 | 0.9 |





¹ Adoption of SFRS(I) 16 Leases: Rental expenses relating operating leases for data centers and office premises are now recorded as depreciation expense and finance charges ² Gross debt include both borrowings and lease liabilities. Including MaxxTrader, which is expected to close in FY2022, gross debt to EBITDA will be ~1.1x 10

Fixed Income, Currencies and Commodities (FICC)

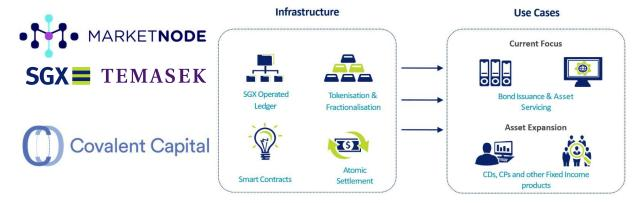


Driving the digitalisation of fixed income capital markets across issuance, custody, depository and trading

Asia's most global and diversified listing venue



Advancing digital asset infrastructure in capital markets



Enhancing liquidity and execution in the Asian bond market for global clients



- Diverse participant base across Asia Pacific, UK, Switzerland and the Middle East
- Advanced technology and rich analytics
- General Counterparty solution for competitive trade execution and increased operational efficiency



Largest and fastest growing currency futures exchange in Asia

Size of Market



Singapore

globally



SGX



Currencies

- Largest financial market globally with US\$6.6 trillion traded OTC daily
- Asian NDFs is a US\$153 billion market that has potential to be futurised
- Regulatory trends favour shift to on-exchange clearing

- Largest FX center in Asia Pacific, third largest
- US\$633 billion traded OTC daily
- Leading global trading venue for key Asian currencies

- Diverse Asian currency suite of 24 currency futures and 3 options contracts
- >80% market share in USD/CNH and > 60% market share in INR/USD
- Notional on-exchange FX ADV of US\$6.0B in FY21
- Innovative FlexC FX futures feature

Key SGX Highlights

24

Futures

Options

Diverse Asian FX suite

119%

Total Volume -CAGR Nov 13 – Jul 21 US\$11.4Bn ~US\$1.4T

Open Interest value (Jul 2021)

Notional value up 8.9% y-o-y traded in 2020

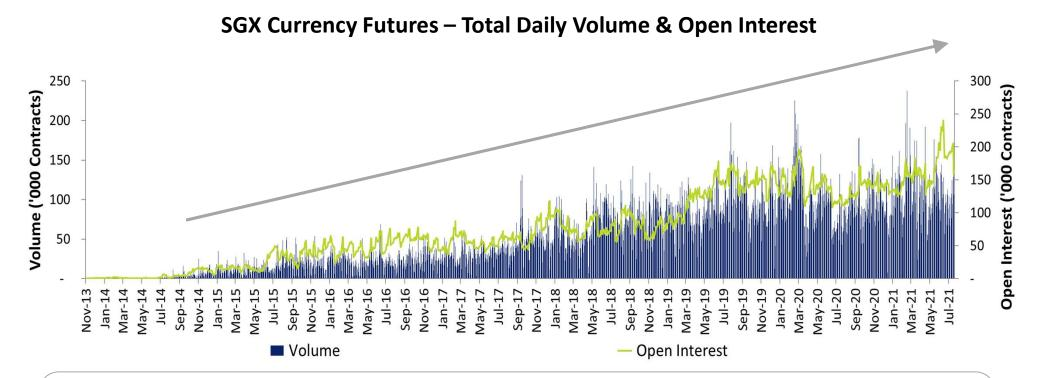


Expanding Network



Rapidly growing FX futures business

119% volume CAGR since November 2013





Asia's Best FX Exchange & Clearing House – by FX Week (2018 to 2021)



Best FX Exchange & Clearing House – by FX Markets (2018 to 2021)



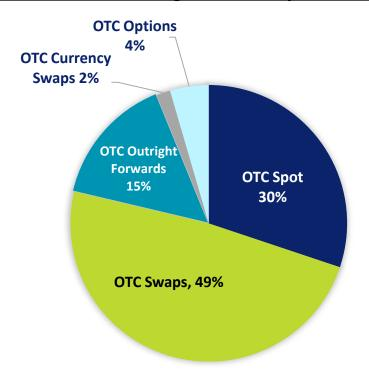
Note: Data as at 30 Jul 2021

BidFX provides SGX opportunity to target a larger OTC FX market

OTC FX Trading in 2019: US\$6.6 trillion traded daily

Exchange-traded FX derivatives 2019: US\$0.16 trillion traded

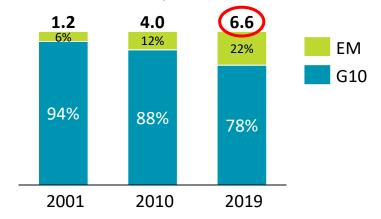
Global OTC FX Trading in 2019 – by instrument type



Synergistic opportunities from BidFx's strengths:

- Asian NDF
- G10 Spot & Swaps
- International footprint

OTC FX: Increasing growth of EM currencies¹
US\$ Trillion ADV, 2001-2019



Source: BIS Triennial Central Bank Survey 2019 and SGX estimates



Potential to capture greater electronification of FX market

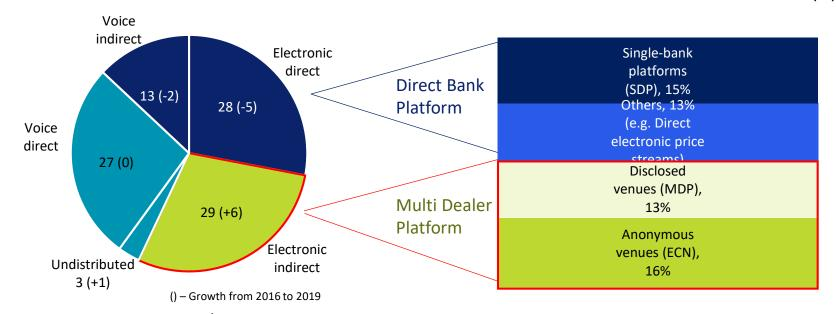
BidFX is positioned as a buyside Multi-Dealer Platform (MDP), which has gained 6% share since 2016

Breakdown of FX volumes by Execution Methods

Percentage shares in total turnover

Broad voice and electronic execution methods (%)

Breakdown of electronic execution methods (%)



100%= ADV US\$6.6 Trillion

SDP: Single Dealer Platform, individual bank proprietary trading which only allows clients to trade with the bank

MDP: Multi-Dealer Platform, electronic venue (usually 3rd party) for clients to access liquidity from many banks

ECN: "Electronic Communication Network" that automatically matches buy and sell orders on a anonymous basis and provides direct access to market participants. It resembles the 'exchange' trading model



SGX's vision is to bring together three distinct FX opportunities

FX Futures

SGX is largest and most liquid FX derivatives exchange in Asia



Marketplace

Connecting ALL investors to trade FX Futures & Options based on best available bid-ask quotes from multiple participants

Anonymous ALL TO ALL

Addressable Market ADV: US\$160 billion

OTC FX

Pivot to OTC FX with Multi-Dealer Platforms and FX Pricing and Risk Engine – BidFX and MaxxTrader





Workflow Solution

Connecting buy-side to many sell-side for trading OTC FX on a 'disclosed' basis

Disclosed Dealer to Dealer to Client

Addressable Market ADV: US\$850 billion

Set up a primary OTC FX

Electronic Communication

Network anchored in

Singapore

Target launch: 4Q 2021

Marketplace

Connecting ALL Institutional firms to trade OTC FX based on best available bid-ask quotes from multiple market participants

Anonymous ALL TO ALL

Addressable Market ADV: US\$1 trillion

Build an Integrated FX Offering combining FX Futures and OTC FX offering



Extensive Suite Of Commodities Products

- Complements Singapore's commodities hub status
- Demand for industrial commodities set to continue amid sustained urbanisation



Source :
UN Population Division, https://population.un.org/wup/DataQuery/
Steel production statistics: World Steel Association

Price-Discovery Centre For The Steel Value Chain



Iron Ore

CFR China



Steel

HRC Steel (CFR ASEAN)



Freight

Time Charter FFA (Cape, Panamax, Supramax, Handysize) Single Routes (C5, 2A, 3A)



Maritime Indices



¹ CAGR in chart relates to growth of China's Urban Population

The leading offshore Iron Ore risk management hub

Size of Market



Singapore



SGX



Iron Ore

- Largest in the metal market by tonnage
- Notional value of >US\$115B traded annually in the physical market
- Asia's first truly global commodity, with China a major consumer
- Increasing financialisation of Iron Ore

- Leading merchant hub for commodities houses with ~140 metals and mineral
- Include top iron producers e.g. Vale, Rio Tinto, BHP Billiton
- Global pricing and risk management centre
- Cleared 1.1 billion MT of iron ore in FY2021
- Offers a complete iron ore suite: 58% Fe, 62% Fe, 65% Fe, lump Fe
- Steel value chain incorporating coking coal and freight

Key SGX Highlights

companies

1.1 billion MT

cleared in FY2021

> 99%

market share of international iron ore volumes cleared

Fe 65%

New high-grade Fe futures contract

1.5x

of paper to physical ratio

Potential to grow

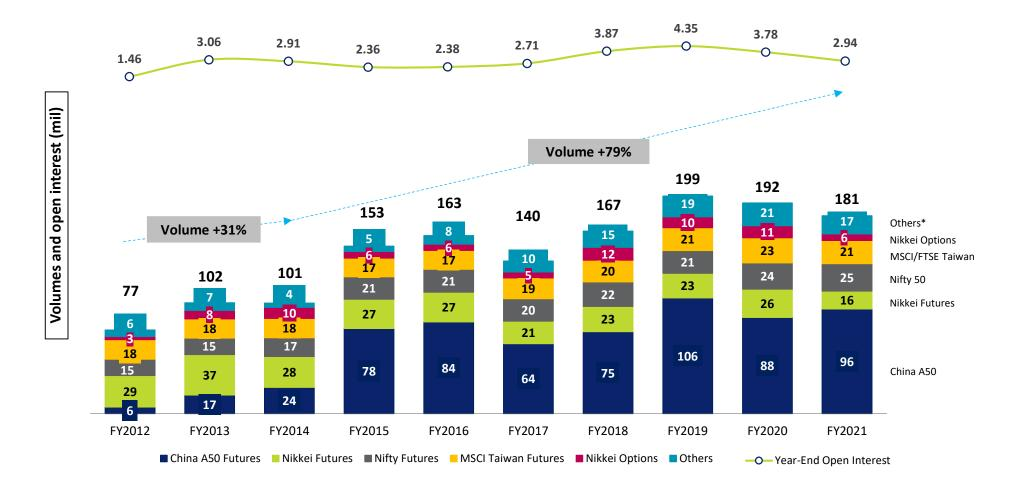


Equities (Derivatives and Cash)



Rapidly growing offshore market for Asian Equity Derivatives

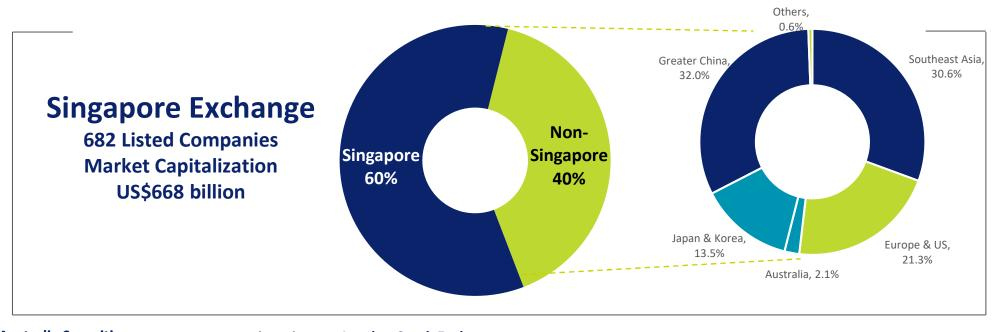
Multi-asset exchange, offering a broad range of Asian access and risk management solutions

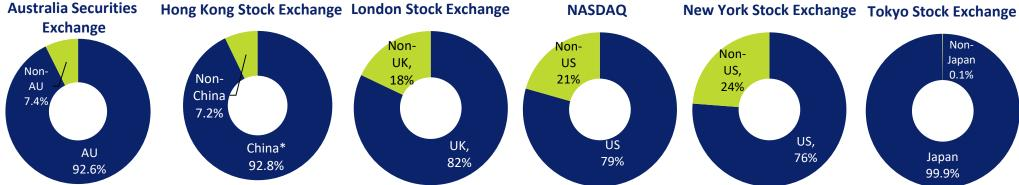




SGX is the Most International Exchange

Around 40% of total market cap of companies listed on SGX are overseas companies





*Note: Greater China includes Hong Kong, Taiwan and Mainland China companies



Top Sectors on SGX

Consumer

PE: 18x



- Includes food & beverage, retail and others
- 133 companies with market cap of US\$54 billion

Technology

PE: 26x^



- Includes technology hardware & equipment, digital, semiconductor and telecommunications services companies. Other businesses include media, clean tech and engineering.
- 80 companies with market cap of US\$59 billion

Healthcare

PE: 72x



- Full range of companies from pharmaceuticals, healthcare services to medical devices technology
- 38 companies with market cap of US\$90 billion

Maritime, Offshore Services & Energy



PE: 25x

- Asia's largest cluster of listed companies
- 61 companies and 2 business trusts with market cap of US\$20 billion

Note:

Commodities



PE: 20x

- Includes Agri-commodities, Mineral & Oil & Gas Companies
- 34 companies with market cap of US\$33 billion

Real Estate

PB: 1.0x

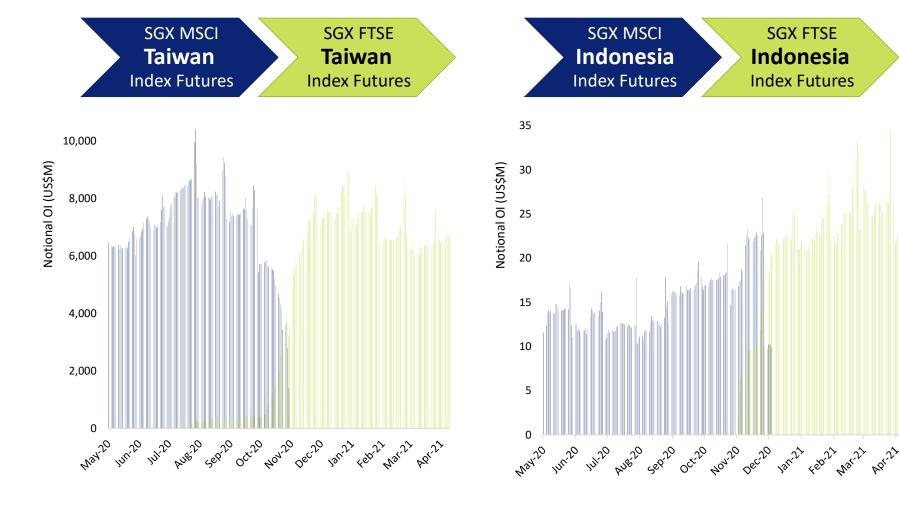


- Asia's broadest range of real estate companies and property trusts covering global real estate assets
- 103 real estate companies and property trusts with market cap of US\$142 billion



Successful execution of the world's first liquidity switch

Powerful network effects and portfolio effects: SGX platform, clients and intermediaries



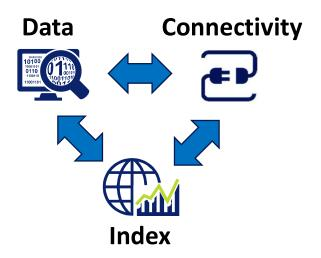


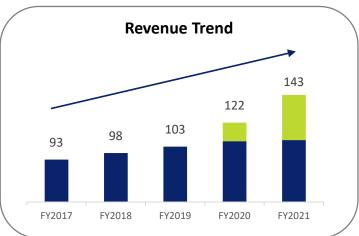
Data, Connectivity and Indices (DCI)



Delivering Market Solutions to Investors

Growth strategies reinforces across businesses





Enabling Market Participants

- Highly dynamic technology driven services
- Serving participants ranging from investors, traders, data redistributors, order management system providers, network service providers, etc

Subscription business

- Non-transactional, recurring revenue
- Able to achieve over 95% renewal revenue
- Stable CAGR organic growth of 4%¹, or 11% with acquisition

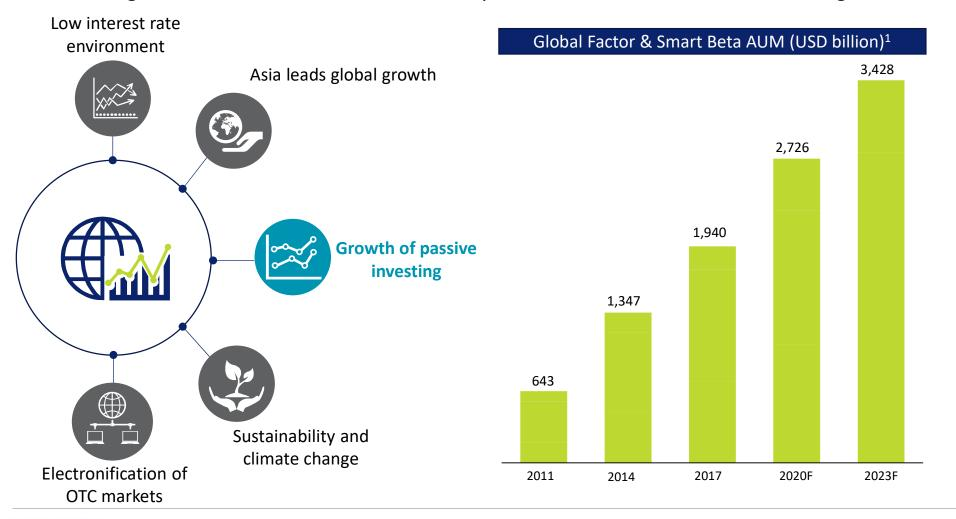
Content, Channel and Compute Growth Strategy

- Equities and FICC pan-Asia relevant content
- Delivering optimal 3Cs for different investment strategies
- Continuous innovation drives new demands



Index investing and the 'Smart Beta' market

Factor investing has seen significant growth in recent years, with assets using smart beta and factor-based strategies forecast to reach US\$2.7 trillion by 2020¹, and there is further room for growth



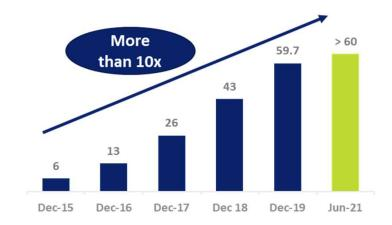


An Attractive Opportunity To Broaden SGX's Index Offering Through The Fast-growing Smart Beta Index Space



- Established in 2012 by EDHEC-Risk Institute Asia
- Award winning 'Smart Beta' index firm which develops, produces and promotes multi- and single-factor indices
- Robust quantitative research in equity portfolio construction and risk control
- HQ in Singapore; offices in France, UK and US
- Asset owner-focused client base in Europe and North America

Scientific Beta Assets Under Replication (US\$ bn)



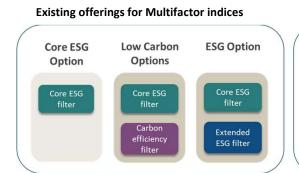
- ✓ High priority growth area for SGX
 - Well-positioned in a high-growth market
- **✓** Financially attractive
- ✓ Brings unique capabilities to our Index business
- Exciting product innovation opportunities
- Strong potential linkages with SGX's product platform



Scientific Beta's New Pillar of Growth

Adding ESG/Climate solutions to Smart Beta Pillar

- Extending expertise that correspond to two major concerns for investors:
 - Smart beta, and more particularly factor investing
 - ESG, and particularly climate investing
- Since acquisition, accelerated investments in the area of climate investing as part of the SGX Sustainable Exchange strategy
- Devoting more than 40% of its R&D investment to climate investing and more than 45% of its assets under replication refer to indices with an ESG or climate flavour
- Launched Climate Impact Consistent index series in April 2021 for Asset Owners to fulfill Net-Zero impact investing commitments



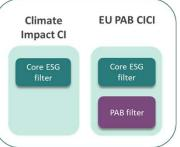
Smart Factor Indices

Scientific Beta's smart factor indices provide robust exposure to long-term rewarded factors, good diversification of unrewarded risks, and ESG/Low Carbon options to enable a consistent and effective investor engagement policy.

ESG/Climate Indices

Scientific Beta's indices with pure climate objectives allow climate exclusions and weightings to be combined in order to translate corporate climate alignment engagement into portfolio decisions.

Launched April 2021





Other Information



SGX's investment portfolio in financial technology, data and platforms augments our multi-asset class exchange

Equities



Private Markets - Pre-IPO funding raising help create a pipeline for public market capital raising on SGX

Investment network offering equity and credit research and investor relations services, linking institutional investors with research analysts and corporates

smartkarma



Regulated tokenised fundraising and trading venue for digital assets, including asset-backed security tokens



TEMASEK

Marketnode JV - APAC first exchange-led digital asset venture focused on capital markets workflows through smart contracts and DLT

Fixed Income

TRUMID:

Fast-growing electronic fixed income trading platform in the US, specialised in corporate bonds.

TRUMID XT



TRUMID:

XinTru JV - Trumid XT. an electronic bond trading platform to enhance liquidity and execution in the Asian bond market

FX



Provides an FX post trade platform as a middle and back office utility based on Distributed Ledger Technology (DLT)





FX electronic trading solution which serves buyside and sellside OTC FX customers, with plans to build an OTC FX **Electronic Communication** Network (ECN)

Commodities



Physical commodity electronic marketplace to produce Asia-centric commodity indices and derivatives in partnership with the Zall Group and GeTS

Freight



Operates as a price discovery platform for container, sea and airfreight with potential to be a global spot trade execution venue and index provider (FBX)

Index



JV to develop indices for onshore China steel pricing with a leading domestic online pricing and intelligence service. Support SGX's expansion of iron ore complex



Independent index provider specialising in smart beta strategies, with expertise in factorbased and risk-managed solutions

Sustainability







Global carbon exchange and marketplace that aims to scale the voluntary carbon market

Joint-venture

Acquisition

Minority Investments



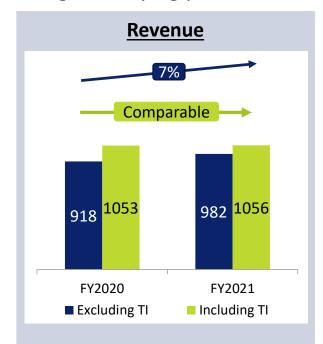
Acquisition considerations and principles

| Considerations | General Guiding Principles | | | |
|--------------------------|---|--|--|--|
| Strategic Fit | Gain capabilities to augment current offering Expand and deepen client relationships Position SGX for fast growing business segments | | | |
| Financial Metrics | 3-year pro forma revenue CAGR > 10% Cash EPS accretive within 3 years of acquisition IRR > SGX's WACC Key synergies to be fully realized within 3 years of acquisition | | | |
| Capital Structure | Maintain SGX's strong implied investment grade rating | | | |
| Partnerships | Majority stake preferred | | | |



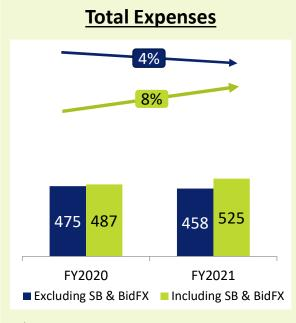
FY2021 Highlights

Strong underlying performance, continued investments in growth, disciplined in cost management

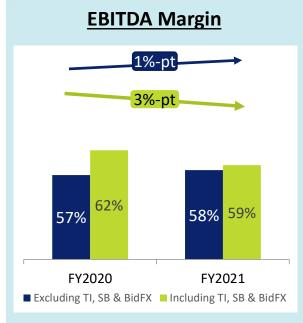


- ✓ Excluding Treasury Income (TI), revenue up 7% year-on-year
- ✓ Group revenue \$1.06B, comparable

Note:



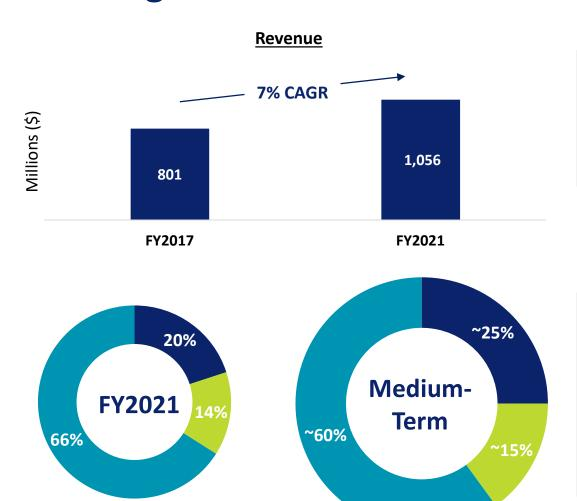
- Excluding recently-acquired SB and BidFX, total expenses declined 4% year-on-year
- ✓ Group total expenses \$525M, up 8%



- ✓ Excluding TI and recentlyacquired SB and BidFX, EBITDA margins would have increased 1%-pt
- ✓ Group EBITDA margins down 3%pts to 59%



Delivering Revenue Growth



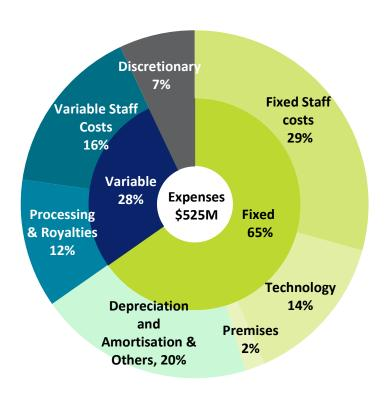
- Revenue growth of 7% CAGR historically
- Medium term Revenue CAGR¹ of high single-digit

- In the medium term, our revenue mix is anticipated to be FICC 25%, Equities 60%, DCI 15%
- Contribution from Scientific Beta and BidFX revenues will grow beyond their current 6%



■ FICC ■ DCI ■ Equities

FY2021 Expense Breakdown



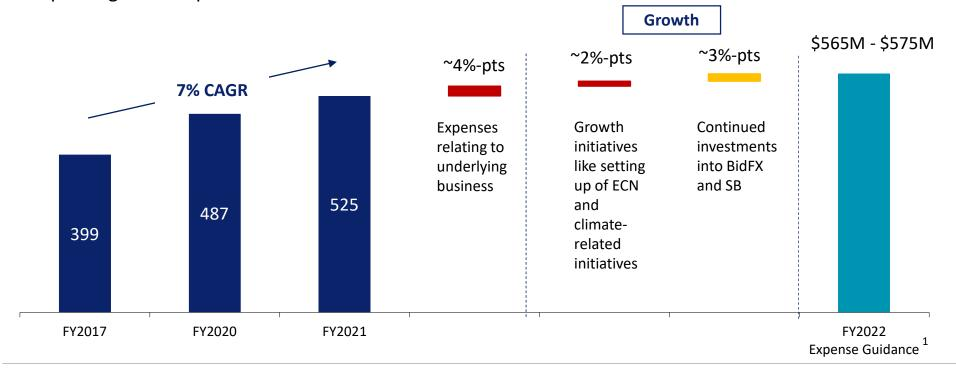
- Fixed costs 65%
- Variable costs 28%
 - Variable staff cost increase in line with profitability
 - Processing & Royalties expenses are volume-related
 - Royalties are recovered as revenues under licence fees
- Discretionary costs 7%



Note:

Expense for FY2022 expected to be \$565M-\$575M

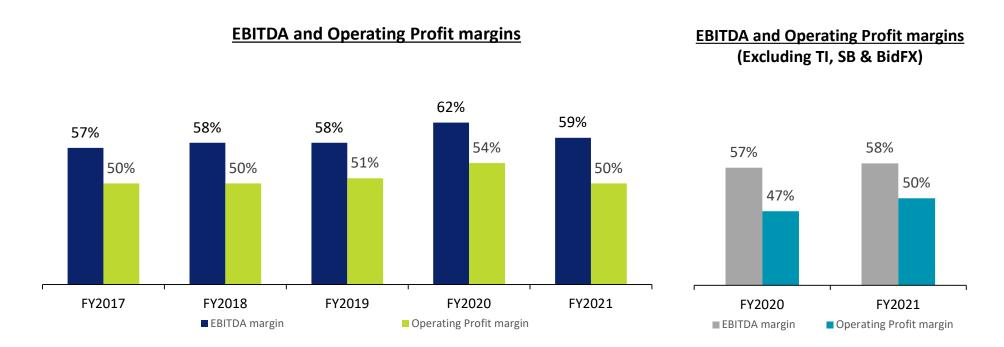
- Excluding SB and BidFX, underlying expense CAGR (FY2020-22) expected to be ~1.5%
- More than 50% of FY2022 increase in expenses will be for near-term investments in growing our business
 - Include setting up of FX ECN, climate-related initiatives, and continued investments in SB and BidFX
- FY2022 expense guidance excludes MaxxTrader acquisition, which is expected to close in 2Q FY2022
 - Expect to add a further ~\$25M to FY2022 expenses on an annualised basis
- Expense growth expected to moderate in the medium-term





Underlying business continues to deliver operating leverage

- Excluding Treasury Income, SB and BidFX, EBITDA and operating profit margins would have increased by 1%-pts and 2%-pts, respectively
 - FY2021 EBITDA margin of SB and BidFX combined was 37%¹
- Overall EBITDA and operating profit margins expected to be higher in the medium term as we build scale

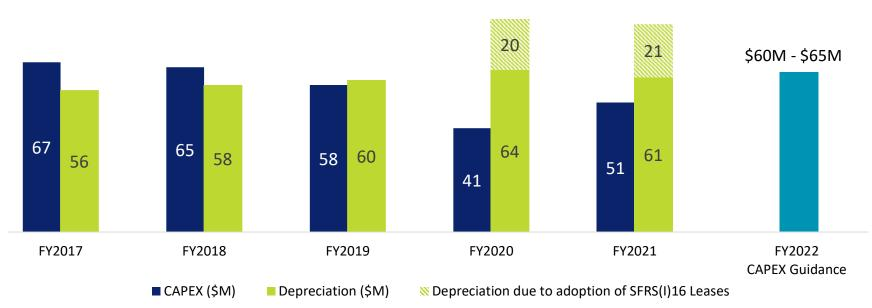




CAPEX to support our growth ambitions

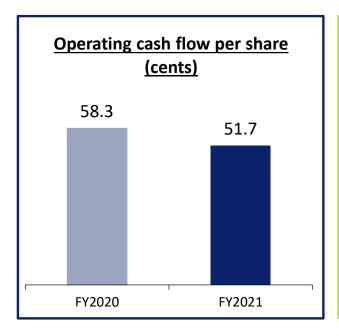
- FY2021 CAPEX of \$51M was mainly to upgrade our Titan OTC platform, digitalise retail investor services, modernise our infrastructure, and infrastructure setup for BidFX
- FY2022 CAPEX is expected to be between \$60M-\$65M as we invest in resilience, digitalisation of our Fixed Income and FX markets, and partnership initiatives

CAPEX and Depreciation¹

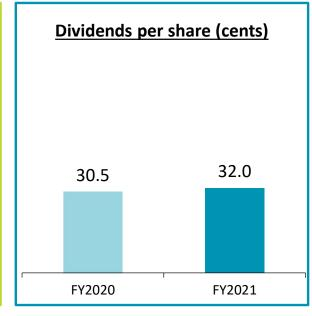


Delivering shareholder returns

Proposed final quarterly dividend of 8.0 cents¹ per share, bringing total dividend for FY2021 to 32.0 cents¹, an increase of 5% from FY2020









¹ Subject to shareholders' approval at the forthcoming AGM on 7 October 2021.

² Adjusted figures are non-SFRS(I) measures. Please refer to Section 8 of our financial results for reconciliations between the adjusted and their equivalent measures

Appendix

- Sustainability
- Cross margining example
- Shareholder profile
- FY2021 Business Update



Our vision: A leading capital and trading hub enabling sustainable finance and credible transitions with end-to-end products, solutions and ecosystem



In the Ecosystem

Be a positive influence and foster collaboration and partnerships to provide data, tools, resources and connecting stakeholders to drive industry discussions.



As a Company

Demonstrate leadership in sustainability e.g. SGX as a company will adopt TCFD from FY2021 reporting, currently setting science based targets for GHG emissions.



As a Business

Offer ESG solutions and support capitalizing on our assets, expertise and capabilities:

- Equity
- GSSS Bonds
- Indices (incl. Scientific Beta)
- Commodities (incl. Baltic Exchange, HeveaConnect)
- New horizon projects (Climate Impact X, new products)



As a Regulator

Guide market on sustainabilityrelated disclosures and ensure that all investors are able to access decision-relevant data.



Growing sustainable and credible transition products and solutions

SGX FIRST: Future In Reshaping Sustainability Together

Fixed Income Equities Commodities Indices **Equity derivatives** Strong thematic and #1 Green Bond Listing Provision of ESG Climate Impact X: Complete ESG Futures carbon exchange and shelf in regional **Ratings** of Listcos Venue in Asia with proprietary 50% market share of Vice-Chair of TCFD & capabilities market place derivatives future guidance - SGX FTSE Emerging Asian Issuances in the Greener commodities last 12 months ESG screening and low contracts - 65% Iron **ESG Index Futures** ■ Top 5 Green Bonds ■ WIP: Key reporting carbon/ESG/climate Ore futures, IMO-- SGX FTSE Emerging marketplace globally indicators tool, further risk filters compliant Low Sulphur **Asia ESG Index** Fuel Oil (LSFO) futures with 8% share market - Scientific Beta ESG productisation on **Futures** climate, green and share & Climate Impact and Methanol - SGX FTSE Asia ex **Japan ESG Index ESG Consistent Index** derivatives (CICI) RECs market offerings WIP: Database and **Futures** digitalization, support - iEdge SG ESG - SGX FTSE Blossom as part of the for sustainability **Leaders Index** PowerSelect platform **Japan Index Futures** linked & transition - iEdge SG ESG Baltic Exchange: bonds **Transparency Index** Low Sulphur route pricing supporting IMO 2020 agenda HeveaConnect



Leading the way in sustainability to build a resilient future

- Our sustainability vision is to be a leading capital and trading hub enabling sustainable finance and credible transitions with end-to-end products and solutions
- First Asian exchange to commit to 1.5°C-aligned science-based emission reduction targets

Corporates and investors are embarking on a decarbonisation path¹

- Measure carbon footprint, and understand key risks and opportunities
- 2 Set emission reduction targets
- Reduce absolute emissions footprint
- 4 Neutralise unavoidable residual emissions
- 5 Compensate Year-on-Year ("YoY")
- 6 Disclose progress

... leading to new opportunities



- GSS bonds²
- Infrastructure/decarbonisation funds



- EMC PowerSelect platform
- Climate Impact X



- Climate Impact Consistent Indices
- Derivatives
- Exchange traded funds and other products



- Nasdaq Sustainable Bond Network partnership
- ESG data portal

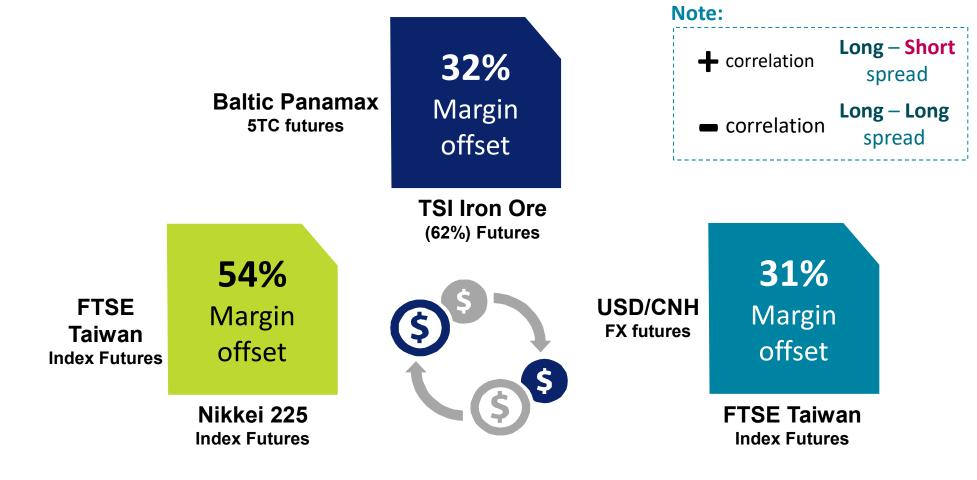


¹ Credible decarbonisation and transition for corporates in Asia, SGX, 11 June 2021

² Green, social and sustainability

Cross margining efficiencies

Correlated products, margin netting efficiencies





Note:

Cross margining example

More exposure with the same amount of margins



US\$100k

USD/CNH FX futures US\$100k

FTSE Taiwan Index Futures



Outright Margin

~US\$1,900*

~US\$5,000*

~US\$6,900



Cross product margin offset ~US\$1,900* x 69%

≈ US\$1,300

~US\$5,000* x 69%

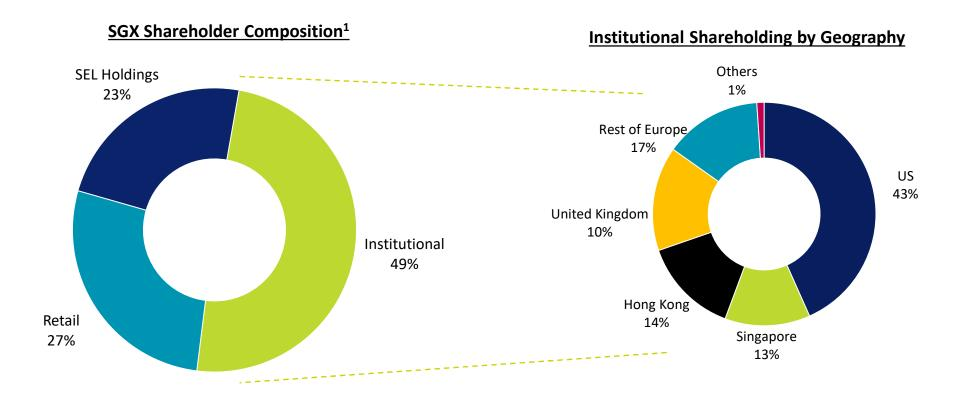
≈ US\$3,450

~US\$4,750

~US\$2,150 Margin savings More efficient use of capital

SGX shareholders' profile

Broad shareholding base with domestic retail shareholders, as well as domestic and international institutions





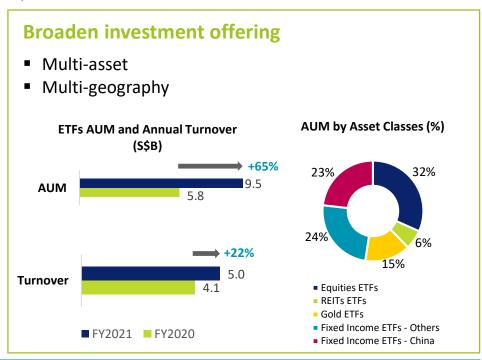
Numbers may be subject to rounding.

¹ As at 30 June 2021

Enhancing the quality of cash equities market

- Non-REITs listings in FY2021 displayed sustained post-IPO performance
- Record year for ETFs, with AUM¹ nearing S\$10B; new China-themed and fixed income ETFs²





Expand participant groups

Market makers and active traders

Singapore and regional investors

Provide new and enhanced post-trade services

Electronic Corporate Actions

Securities Lending & Borrowing enhancement



¹ Assets under management

² New ETFs launched in FY21: ICBC CSOP FTSE Chinese Govt Bond Index ETF, Phillip SGD Money Market ETF, NikkoAM-ICBCSG China Bond ETF, Lion-OCBC Securities Hang Seng TECH FTF

³ Up to 30 June 2021

Becoming Asia's largest integrated FX platform

- Significant FX volume at US\$75B average daily volume (ADV)¹
- Further invest in setting up a FX Electronic Communication Network (ECN) to scale our FX franchise; targeted launch by end CY2021

SGX is largest and most liquid FX derivatives exchange in Asia

Exchange of choice

- Best FX exchange in Asia at FX Market Awards 2020
- Best Exchange for FX at FX Markets eFX Awards 2020
- Open interest and volume records

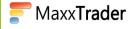
Broadening product shelf

- USD/SGD and KRW/USD full-sized futures
- USD/INR quanto futures and options
- USD/CNH mini futures

Expanding to OTC FX



- Enhanced system workflow and new functionalities for key client segments; new innovative products
- Growth in client acquisition in APAC and EMEA



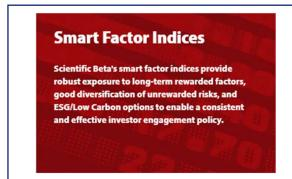
- Leading provider of FX pricing and risk solutions for sell-side institutions, and a multi-dealer platform for buyside clients
- Global client and dealer franchisee
- Positive momentum with ADV > US\$17B (January - June 2021)



Expanding solutions from Asia's only global index provider

- Bespoke index solutions and ESG products gathering momentum
- Accelerate new product development through Scientific Beta's research pedigree

Enabling scalable growth with IP-based offerings



SB assets under replication (AUR) > US\$60 billion¹ and growing





Regional distribution

- Unlock customer segments beyond asset owners to include ETF issuers, private banks and investment banks with SGX's client footprint
- Launch ETFs and structured products based on index solutions

Custom indices and calculations

Continued strong demand for 3rd party custom index calculation; supported by in-house calculation platform

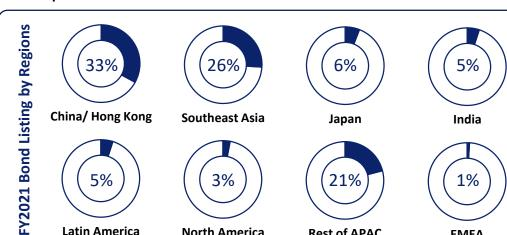


Developing digital fixed income marketplace covering full lifecycle

- Wide geographical diversity of bond listings
- Develop end-to-end digital fixed income marketplace for enhanced workflow and customer experience

1%

EMEA



3%

North America

- A GLOBAL EXCHANGE FOR ASIAN BONDS Asia's most global bond listing venue with over 85% of outstanding issuances originated from outside Singapore
- DIVERSIFIED ISSUER PROFILES Issuers from more than **60** diverse industries
- LEADING MARKET SHARE ~ 44% market share in G3 APAC market share

Digital primary workflows

Latin America



JV for digital asset primary issuance, post trade and asset servicing

Global access to Asian ESG bond data

21%

Rest of APAC



East-West data partnership with Nasdaq Sustainable Bond Network covering Green, Social, Sustainability fixed income securities

Global access to **Asian bonds**

TRUMID XT

JV to enhance liquidity / execution in the Asian bond trading market via Trumid XT

Digital post-trade





Partnerships to strengthen post-trade connectivity with global CSDs / ICSDs for Singapore-based settlement



Note: All figures may be subject to rounding



Thank You

SGX Investor Relations Contact:

Dominic Lim, Head of Investor Relations Tel: (65) 6236 5395, Email: dominic.lim@sgx.com

Joyce Koh, Associate Director, Investor Relations Tel: (65) 6236 8356, Email: joyce.koh@sgx.com

Singapore Exchange

Beijing • Hong Kong • London • Mumbai • New York • San Francisco • Shanghai • Tokyo • Chicago

sgx.com

Forward Looking Statements

This presentation may contain forward-looking statements that involve assumptions, risks and uncertainties. Statements in this presentation that are not historical facts are statements of future expectations with respect to the financial conditions, results of operations and businesses, and related plans and objectives. These forward-looking statements are based on SGX's current intentions, plans, expectations, assumptions and views about future events and are subject to risks, uncertainties and other factors, many of which are outside SGX's control. Because actual results, performance or events could differ materially from SGX's current intentions, plans, expectations, views and assumptions about the future, such forward-looking statements are not, and should not be construed as a representation as to future performance of SGX. It should be noted that the actual performance of SGX may vary significantly from such statements.

This presentation is being made available to certain authorised recipients for their general information only.

While SGX and its affiliates have taken reasonable care to ensure the accuracy and completeness of the information provided in this presentation, they will not be liable for any loss or damage of any kind (whether direct, indirect or consequential losses or other economic loss of any kind) suffered due to any omission, error, inaccuracy, incompleteness, or otherwise, any reliance on such information. Neither SGX nor any of its affiliates shall be liable for the content of information provided by or quoted from third parties. Examples provided are for illustrative purposes only. The information is subject to change without notice.

Any recirculation, transmission or distribution of this presentation or any part thereof by any third party requires the prior written permission of SGX. SGX and its affiliates disclaim all responsibility and liability arising in connection with any unauthorised recirculation, transmission or distribution of this presentation or any part thereof.

© Singapore Exchange Limited