

## **FY2022** Post Results Investors Meeting

Loh Boon Chye, Chief Executive Officer Ng Yao Loong, Chief Financial Officer

18 August 2022

Singapore Exchange

Commodities | Equity Derivatives | Fixed Income | FX | Indices | Securities

#### **Forward Looking Statements**

This presentation may contain forward-looking statements that involve assumptions, risks and uncertainties. Statements in this presentation that are not historical facts are statements of future expectations with respect to the financial conditions, results of operations and businesses, and related plans and objectives. These forward-looking statements are based on SGX's current intentions, plans, expectations, assumptions and views about future events and are subject to risks, uncertainties and other factors, many of which are outside SGX's control. Because actual results, performance or events could differ materially from SGX's current intentions, plans, expectation as to future performance of SGX. It should be noted that the actual performance of SGX may vary significantly from such statements.

This presentation is being made available to certain authorised recipients for their general information only.

While SGX and its affiliates have taken reasonable care to ensure the accuracy and completeness of the information provided in this presentation, they will not be liable for any loss or damage of any kind (whether direct, indirect or consequential losses or other economic loss of any kind) suffered due to any omission, error, inaccuracy, incompleteness, or otherwise, any reliance on such information. Neither SGX nor any of its affiliates shall be liable for the content of information provided by or quoted from third parties. Examples provided are for illustrative purposes only. The information in this presentation is subject to change without notice.

Any recirculation, transmission or distribution of this presentation or any part thereof by any third party requires the prior written permission of SGX. SGX and its affiliates disclaim all responsibility and liability arising in connection with any unauthorised recirculation, transmission or distribution of this presentation or any part thereof.

© Singapore Exchange Limited



# Agenda

1	FY2022 – Financial Highlights and Performance
2	Business Update
3	Questions and Answers



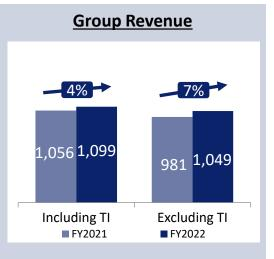
## FY2022

Financial Highlights and Performance Ng Yao Loong, Chief Financial Officer



# FY2022 Highlights


### Highest revenue since listing with strong underlying growth



 ✓ Excluding Treasury Income<sup>1</sup> (TI), revenue up 7% year-on-year



 On a like-for-like<sup>2</sup> basis, total expenses increased 3% year-onyear



 Adjusted<sup>4</sup> NPAT increased 2% year-on-year

Note: All figures in \$ millions unless otherwise stated and may be subject to rounding

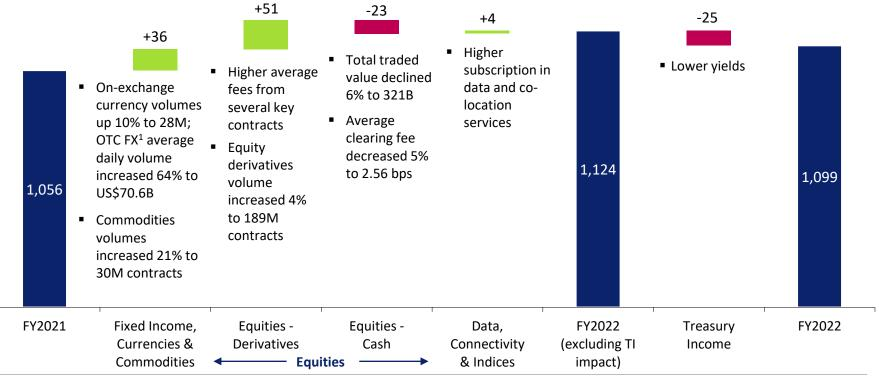
<sup>1</sup> Treasury income on cash and non-cash collateral balances including associated currency hedging impact

<sup>2</sup> Like-for-like basis excludes FY2022 expenses from MaxxTrader and FY2021 credits from government job support scheme

<sup>3</sup> NPAT relates to 'Net profit attributable to equity holders of the Company'

## FY2022 Revenue up 4% to \$1,099M

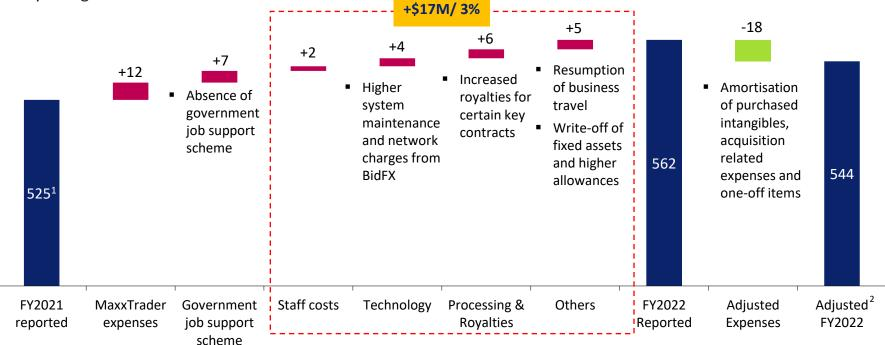
- FICC revenue grew 19%; excluding newly-acquired MaxxTrader (MT), FICC revenue up 14%
- Average fee per contract for Equity, Currency and Commodity derivatives increased 13% from \$1.34 to \$1.51



**SGXGTOUD** Note: All figures in \$ millions unless otherwise stated and may be subject to rounding <sup>1</sup> OTC FX comprise only BidFX in FY2021; BidFX, MaxxTrader and ECN in FY2022

# FY2022 Total Expenses up 7% to \$562M

Total expenses increased \$17M or 3%, excluding MaxxTrader and one-off government job support scheme a year ago



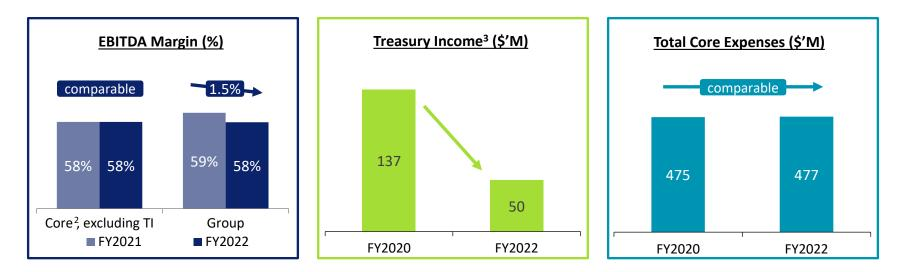
Note: All figures in \$ millions unless otherwise stated and may be subject to rounding

<sup>1</sup>Adjusted FY2021 expenses was \$514M

<sup>2</sup> Adjusted figures presented are non-SFRS(I) measures. Please refer to Section 8 of our financial results for reconciliations between the adjusted and their equivalent measure. Adjustments exclude amortisation of purchased intangibles, acquisition related expenses and other one-off costs

## FY2022 EBITDA margins lower to 58%

- Core margins expect to improve, partially driven by a recovery in treasury income
- EBITDA margin for subsidiaries, on a like-for-like basis<sup>1</sup>, comparable at 37%



Note: All figures in \$ millions unless otherwise stated and may be subject to rounding

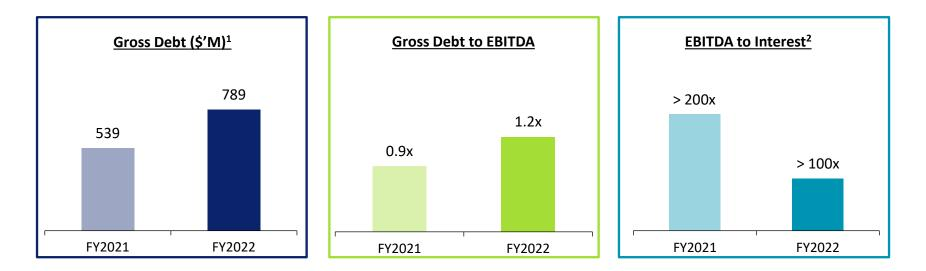
<sup>1</sup> Like-for-like basis includes standalone SB and BidFX only with no intercompany elimination and exclude one-off acquisition related expenses

<sup>2</sup> Core comprise SGX, EMC and BEL; Core excludes stamp duty, break fund costs and certain acquisition related costs

<sup>3</sup> Treasury income on cash and non-cash collateral balances including associated currency hedging impact

## Strong balance sheet with healthy coverage ratios

- Healthy leverage ratio Gross Debt to EBITDA ratio at 1.2x
  - Higher gross debt mainly due to the issuance of a US\$250M medium term note in September 2021
- Locked in low interest rates in a rising rate environment



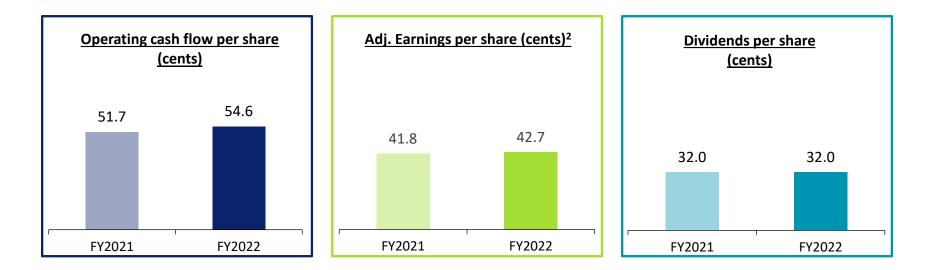
Note: All figures may be subject to rounding

<sup>1</sup>Gross debt include both borrowings and lease liabilities

<sup>2</sup> EBITDA net of rental expenses: Interest includes both cash and non-cash expenses

## **Delivering shareholder returns**

- Proposed final quarterly dividend<sup>1</sup> of 8.0 cents per share, bringing total dividend for FY2022 to 32.0 cents
- Operating cash flow and adjusted earnings able to cover dividends



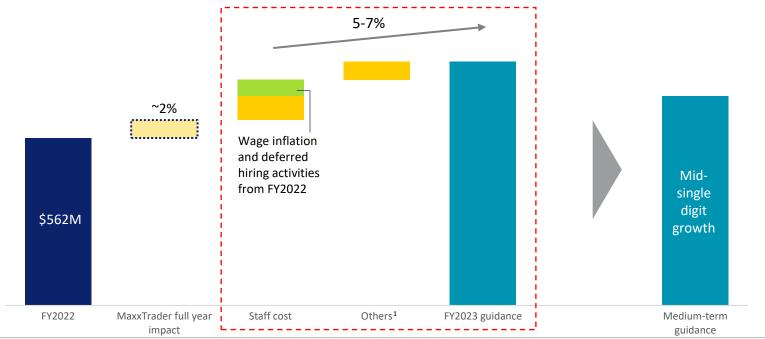
Note: All figures may be subject to rounding

<sup>1</sup> Subject to shareholders' approval at the forthcoming AGM on 6 October 2022

<sup>2</sup> Adjusted figures presented are non-SFRS(I) measures. Please refer to Section 8 of our financial results for reconciliations between the adjusted and their equivalent measures

## FY2023 Total Expenses expected to grow 7-9%

- Excluding MaxxTrader full year impact, FY2023 total expenses are expected to grow 5-7%
- Higher expenses from buildout of OTC FX business and higher staff costs from salary increments
- Medium-term expense guidance remains at mid-single-digit percentage growth range

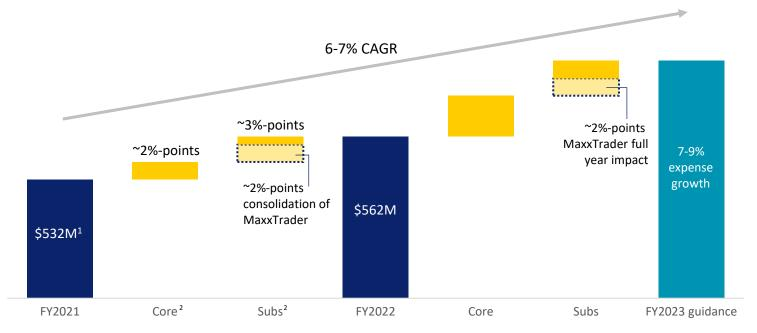


#### Note: All figures may be subject to rounding <sup>1</sup> Others include technology, processing and

<sup>1</sup> Others include technology, processing and royalties, premises, professional fees, marketing travelling, and miscellaneous fees

## Average annual expense<sup>1</sup> expected to grow 6-7% over FY21-23

- Excluding MaxxTrader, average annual expense growth will be 4-5%
- MaxxTrader is expected to contribute 2%-points



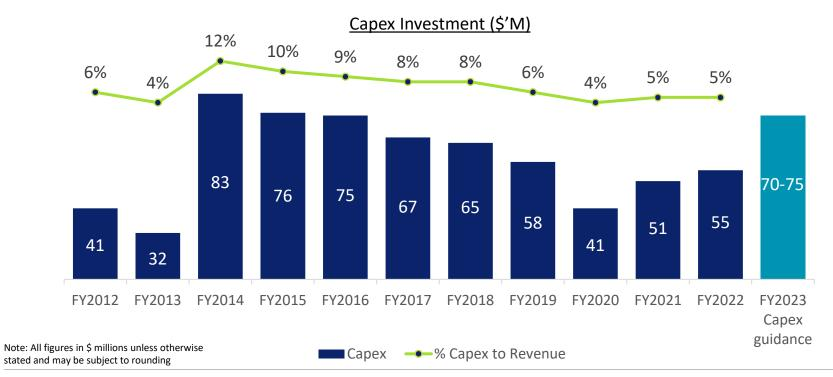
Note: All figures in \$ millions unless otherwise stated and may be subject to rounding

 $^{1}\,\mbox{Excludes}$  impact from one-off government support scheme in FY2021

<sup>2</sup> Core comprise SGX, EMC and BEL; Subsidiaries (Subs) comprise SB and OTC FX (BidFX, MT, ECN)

## FY2023 capex is expected to be \$70-75M

 Investments in our FX franchise, enhancements to our platform and system architecture, improvements to office premise efficiency



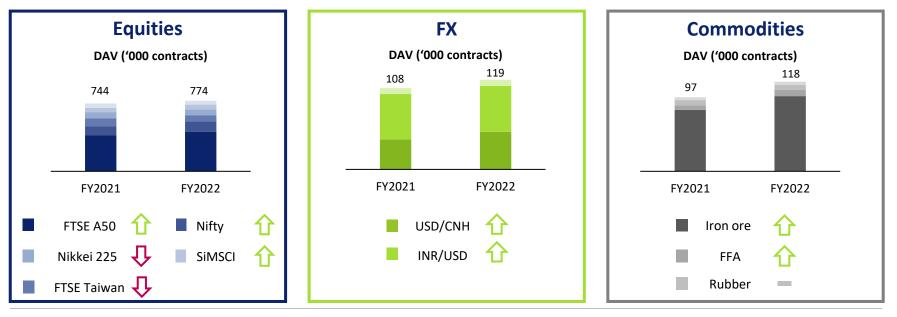
## **Business Update**

Loh Boon Chye, Chief Executive Officer



# We are the leading venue of choice for global participants to navigate uncertainties and access Asian opportunities

- SGX Group's multi-asset platform offers global participants open and neutral access to manage portfolio risks amidst fluctuating economic and geopolitical scenarios.
- DAV was up 6% to 1.01 million contracts with growth across all asset classes equities, FX and commodities.



## We will capitalise on our global strengths to scale further

- We are recognised as the global price discovery centre for key commodities powering Asia's growth.
- Our equity derivatives product suite covers almost 100% of Asia's GDP and our Asian FX futures platform, which is the largest globally, facilitates currency risk management and exposure.



## SGX FX has grown into the leading venue for Asian FX

- OTC FX pillar now contribute a meaningful 5% to Group revenues
- With our OTC FX average daily volume (ADV) growing 64% year-on-year to US\$70.6 billion, our OTC FX business remains on track to achieve an ADV of US\$100 billion in the medium term



### Clients

- Deep liquidity pool
- Round-the-clock client coverage

Platform

- Workflow solutions
- Risk management solutions
- Marketplaces
- Strong technology capabilities

### **Products**

Spot

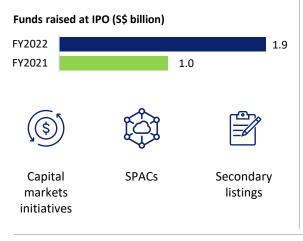
- Derivatives
- Seamless OTC / future access



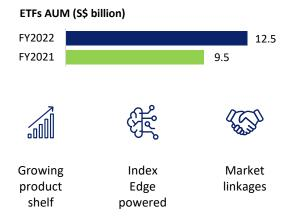
# Strong pipeline in equity listings but market conditions needs to stabilise

- Capital raising solutions support global enterprises at different stages of growth
- Products ecosystem expansion provides broad pan-Asian and thematic investment options

## Equity capital raising: Access to high growth companies and ASEAN leaders



# Products: Enriched ecosystem for investment



# Debt capital raising: most international bond listing venue in Asia Pacific

SGX =

Indices

SGX =

**Fixed Income** 

### Notional value of bond listings (S\$ billion)

SGX =

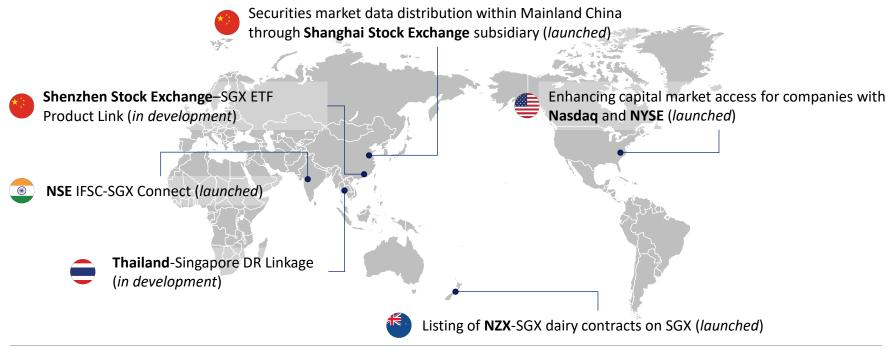
Securities



# Global partnerships broaden our product and distribution footprint

**SGX** Group

Collaborations with partner exchanges span asset classes and geographies and enhances mutual market connectivity



# Outlook



Maintain medium-term revenue growth expectation of high single-digit percentage range



Portfolio risk management activity expected to increase in tandem with downside risks in global economy



Capitalise on our global strengths across various SGX businesses



Continue to invest for growth





# Thank you

### Singapore Exchange

### Commodities | Equity Derivatives | Fixed Income | FX | Indices | Securities

#### sgx.com

This material is not intended for distribution to, or for use by or to be acted on by any person or entity located in any jurisdiction where such distribution, use or action would be contrary to applicable laws or regulations or would subject Singapore Exchange Limited ("SGX") and/or its affiliates (collectively with SGX, the "SGX Group Companies") to any registration or licensing requirement. This material is not an offer or solicitation to buy or sell. nor financial advice or recommendation for any investment product. This material has been published for general circulation only. It does not address the specific investment objectives, financial situation or particular needs of any person. Advice should be sought from a financial adviser regarding the suitability of any investment product before investing or adopting any investment strategies. Use of and/or reliance on this material is entirely at the reader's own risk. Investment products are subject to significant investment risks, including the possible loss of the principal amount invested. Past performance of investment products is not indicative of their future performance. Any forecast, prediction or projection in this material is not necessarily indicative of the future or likely performance of the product. Examples (if any) provided are for illustrative purposes only. While each of the SGX Group Companies have taken reasonable care to ensure the accuracy and completeness of the information provided, each of the SGX Group Companies disclaims any and all guarantees, representations and warranties, expressed or implied, in relation to this material and shall not be responsible or liable (whether under contract, tort (including negligence) or otherwise) for any loss or damage of any kind (whether direct, indirect or consequential losses or other economic loss of any kind, including without limitation loss of profit, loss of reputation and loss of opportunity) suffered or incurred by any person due to any omission, error, inaccuracy, incompleteness, or otherwise, any reliance on such information, or arising from and/or in connection with this material. The information in this material may have been obtained via third party sources and which have not been independently verified by any SGX Group Company. No SGX Group Company endorses or shall be liable for the content of information provided by third parties (if any). The SGX Group Companies may deal in investment products in the usual course of their business, and may be on the opposite side of any trades. Each of SGX, Singapore Exchange Securities Trading Limited and Singapore Exchange Bond Trading Pte. Ltd. is an exempt financial adviser under the Financial Advisers Act 2001. The information in this material is subject to change without notice. This material shall not be reproduced, republished, uploaded, linked, posted, transmitted, adapted, copied, translated, modified, edited or otherwise displayed or distributed in any manner without SGX's prior written consent. Please note that the general disclaimers and jurisdiction specific disclaimers found on SGX's website at https://www.sgx.com/terms-use are also incorporated into and applicable to this material. © Singapore Exchange Limited